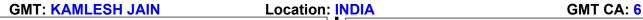
2010-2011 GMT Reports for District (or Undistricted) District 323 H2

50

0 -50

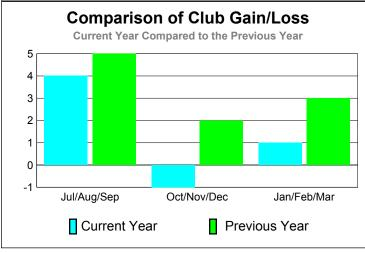
Jul/Aug/Sep

Current Year

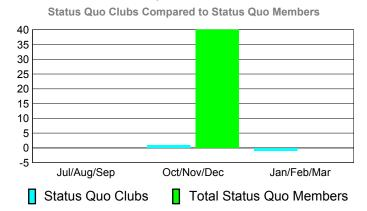


		<u>Club</u> 201	<u>Clubs</u> 2009-2010		
Month	New Club <u>Goal</u>	Actual New <u>Clubs</u>	Actual Dropped <u>Clubs</u>	Gain/ Loss of <u>Clubs</u>	Gain/ Loss of <u>Clubs</u>
Jul/Aug/Sep	0	5	-1	4	5
Oct/Nov/Dec	0	0	-1	-1	2
Jan/Feb/Mar	0	0	1	1	3
Totals	0	5	-1	4	10

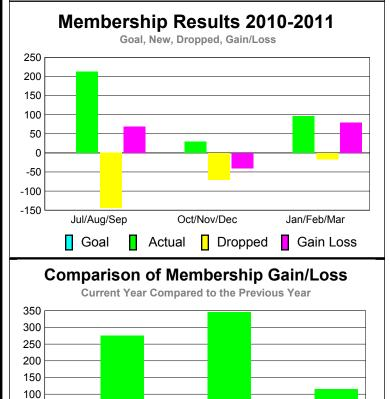
Club Results 2010-2011 Goal, New, Dropped, Gain/Loss Jul/Aug/Sep Oct/Nov/Dec Jan/Feb/Mar Goal Actual Dropped Gain Loss



YTD Status Quo Clubs 2010-2011



<u> MEMBERSHIP</u>								
	<u>N</u>	Aember	<u>Membership</u>					
		201	2009-2010					
	Net	Actual	Actual	Gain/	Gain/			
Month	Memb	New	Dropped	Loss of	Loss of			
Month	<u>Goal</u>	<u>Memb</u>	<u>Memb</u>	<u>Memb</u>	<u>Memb</u>			
Jul/Aug/Sep	0	213	-144	69	275			
Oct/Nov/Dec	0	30	-70	-40	345			
Jan/Feb/Mar	0	96	-17	79	115			
Totals	0	339	-231	108	735			



Gender Comparison 2010-2011

Oct/Nov/Dec

Jan/Feb/Mar

Previous Year

